









You have always set new courses and you have never

been afraid of the exceptional. Whenever you pop up with

the Fjord 40 Open, you will attract the jealous looks of admirer
even on the most exclusive coasts. And if someone asks you,

if you really need this Racer, simply invite them on-board. After

he or she sees how quiet the Fjord is, no matter what the

performance demands are, impress them once again with the

magnificent king-sized living quarters and the unique rainfall

type shower. The Fjord 40 Open will open up your mind.

Maybe you won't be taking your next journey under

sail, but rather with your new Fjord.

Fjord 40 Cruiser The experience starts

With the first turn of the ignition key, you realize you're experiencing a new class of motor yachts.

The In-board performance system of the Volvo Penta allows you to elegantly turn out of the marina

and majestically raise the Fjords bow above the water. By the way, the Fjord's motor is the largest among the

12 meter yachts. Experiencing a Fjord 40 Cruiser is pure relaxation. Just open the sliding doors and see how the cockpit

sublimely connects to the living quarters. Under deck light strips and

expansive windows highlight the Fjord 40 Cruiser's unique apartment character.









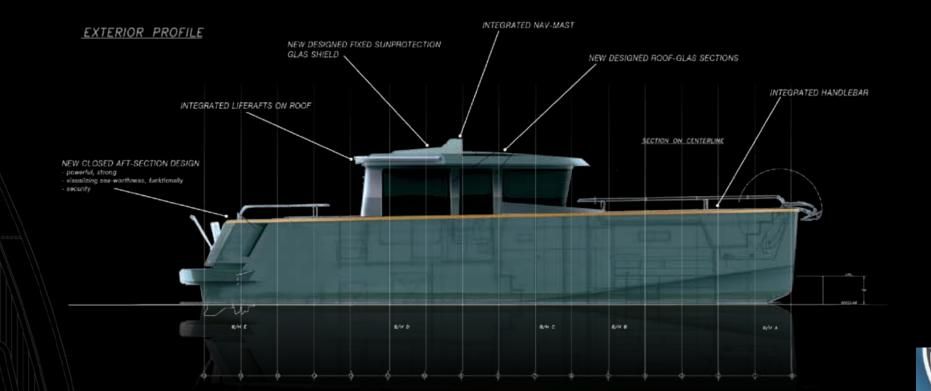
Fjord Terne 24/28 Heritage Home is, where the water is



New Fjord Projects

Fjord 54 Open Feel free

You love freedom? The Fjord 54 offers you this in its own unique way. Open all the windows and roofs and feel as free as you do in a convertible. When you prefer to be lying at anchor in the cool shade then simply close them up again. And if you fancy a change your jet-ski is waiting for you in the Tender-Box.



Fjord 40 Explorer Extremely capable

You always want to go where no one else goes. Then the Fjord 40 Explorer is just the thing. Equipped with everything you need for extreme trips: specially reinforced hull, extra-large fuel and water tanks, multiply insulated cabin. As why should your spirit of discovery be without comfort? The Fjord 40 Explorer - built to explore the seas.







LOA

10.80 m Beam

3.65 m

Water

Speed

Engine

Option

Design

Watervision

Allseas Design

Diesel Capacity

approx. 600 l

approx. 160 l

Displacement

approx. 6.0 t

CE Category

approx. 30 – 43 knots

2 x 260 HP Volvo D4

DPH Drive + Joystick

2 x 300 HP Volvo D4

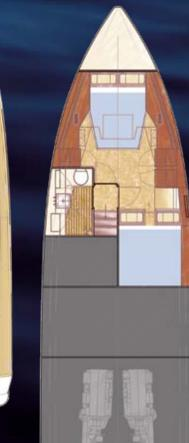
DPH Drive + Joystick

LOA 11.99 m Beam 3.99 m Diesel Capacity approx. 1000 l Water approx. 300 l Displacement approx. 9.8 t CE Category Speed approx. 30 – 40 <u>knots</u> Engine 2 x 370 HP IPS 500 Option 2 x 435 HP IPS 600 Design Watervision Allseas Design Interior Design Unlimited

Fjord 40 Open

LOA 11.99 m Beam 3.99 m Diesel Capacity approx. 1000 l Water approx. 300 l Displacement approx. 10.8 t CE Category Speed approx. 30 – 38 knots Engine 2 x 330 HP IPS 450 Option 2 x 370 HP IPS 500 2 x 435 HP IPS 600 Design Watervision Allseas Design

Fjord 40 Cruiser



Terne 24 LOA 7.35 m

Width

2.49 m

0.8 m

Draught

Displacement approx. 2.2 t

Motor 100-160 PS (Diesel)

Speed

Water approx. 60 l

Diesel Capacity approx. 156 l

CE 10 people Terne 28

LOA 8.45 m Width 2.70 m

Draught 0.85 m

Displacement approx. 2.5 t

Motor

Speed

approx. 22 - 27 knots

Toilet Tank approx. 50 l

Water approx. 60 l

160-315 PS (Diesel)

approx. 24 – 31 knots

Diesel Capacity approx. 168 l


Toilet Tank approx. 42 l

CE 12 people

Fjord Heritage Series

Interior

Design Unlimited


















Hull | Waterline





Feel unique

